INSTITUTE FOR MATERIALS RESEARCH AND TESTING AT THE BAUHAUS-UNIVERSITY WEIMAR

OFFICIAL TESTING CENTRE

MFPA Weimar Coudraystraße 9 99423 Weimar/Germany

Dr.-Ing. S. Linne

Tel. 03643 / 564 403 Fax 03643 / 564 201 stefan.linne@mfpa.de

## Scientific Director: Prof. Dr.-Ing. habil. C. Könke

Department:

Materials and Components

Head of Dept.: Dr.-Ing. S. Linne

# Test Report No. B 44.19.036.03(EN)

Order: Load-bearing capacity test of the 200 kg cover "Picobells Beton"

Client: Picobells GmbH

Raiffeisenstraße 21 21762 Otterndorf

Order date: 24.09.2019

Standards:

/1/ DIN EN 124-1: 2015-09

Gully tops and manhole tops for vehicular and pedestrian areas - Part 1:

Definitions, classification, general principles of design, performance requirements

and test methods;

By Order

Weimar, 26.11.2019

Dr.-Ing. S. Linne Head of dept.

Dr.-Ing. Uwe Gerth Deputy head of dept.

This Test Report has been issued in 2 copies, comprises of 5 pages incl. 1 appendix, and must not be reproduced in part without the written permission of MFPA Weimar. All test results refer exclusively to the test object stated in the report. This test report B44.19.036.03(EN) is a translation of the German test report B44.19.036.03. The German version shall prevail in the event of any dispute regarding its content.



#### 1 Test item

Picobells GmbH has commissioned the proof of the carrying capacity for a "200 kg cover" made of concrete. The test arrangement (test speed, diameter of the load plate) was performed in accordance with DIN EN 124-1: 2015-09, section 8.3 (Appendix B - load bearing capacity). Figures 1 and 2 show the test specimen in the test setup. The support forms a piece of dome of a Picobells container.





Fig. 1: Concrete cover "Picobells 200 kg"

Fig. 2 Test stamp d = 250 mm, rubber interlayer

#### 2 Tests

A static load test is performed until failure. The tests were carried out in the accredited testing laboratory of MFPA Weimar. The properties of the three specimens are summarized in the Table 1. Figures 1 and 2 show the test specimen in the test arrangement. The test equipment used is a 100 kN load frame from ToniTechnik, load plate d = 250 mm, rubber interlayer, bearing pedestal PE.

Table 1 - Compilation of the properties of test specimens

Characteristic value / property	Statement	
Inside diameter of the frame	605 mm	
Diameter of the cover	642 mm	
Material	Concrete C35 / 45,	
	stainless steel grid	
Particularities	2 holes for lifting the lid	



### 3 Results

The failure is achieved by reaching the concrete tensile strength combined with a sudden initial crack on the underside (see pictures 3 and 4). The test specimens continue to bear the service load of 200 kg (= 1.96 kN) after breakage of the concrete tension zone.

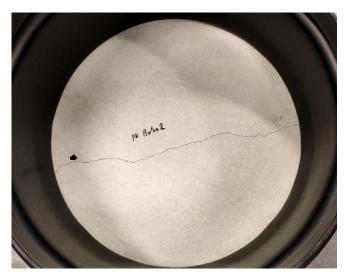




Fig. 3: Bottom view after failure PK2

Fig. 4: Bottom view after failure PK1

Table 2: Results

Test / Test specimen	Breaking force [kN]	Assessment con- cerning 200 kg (1,96 kN)
Specimen 1	11,02	Load factor 5,62
Specimen 2	12,64	Load factor 6,44
Specimen 3	14,09	Load factor 7,18
Mean ± standard deviation	12,58 ± 1,54	Load factor 6,41

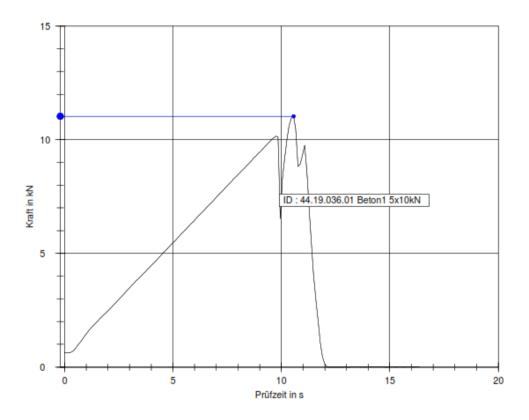
All generated force-time curves are attached as machine graphics.

Conclusion: The Picobells concrete lid "200 kg" has an average breaking force of 12.6 kN. The smallest single value was found to be 11 kN.

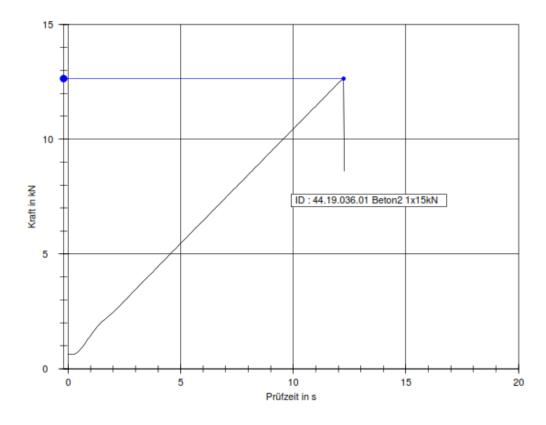
End of test report no. B 44.19.036.03



## **Attachments: machine curves**

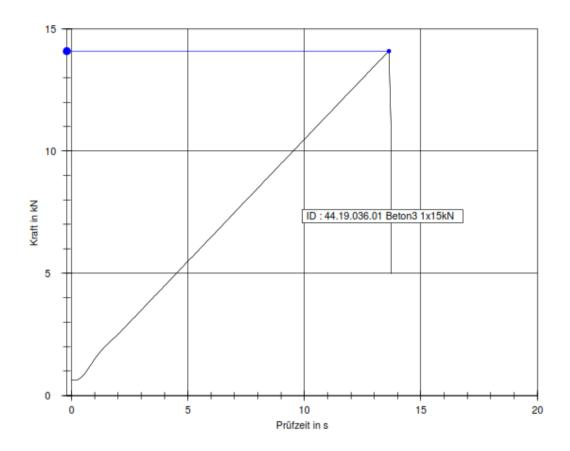


Specimen 1: Load 11.02 kN



Specimen 2: load 12.64 kN





Specimen 3: load 14.09 kN

End of the appendix to the test report no. B 44.19.036.03 (EN)